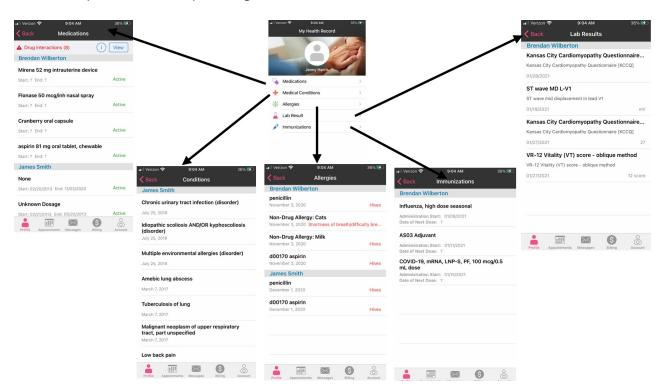
## OnPatient Mobile App Overview and Settings

07/24/2024 7:00 pm EDT

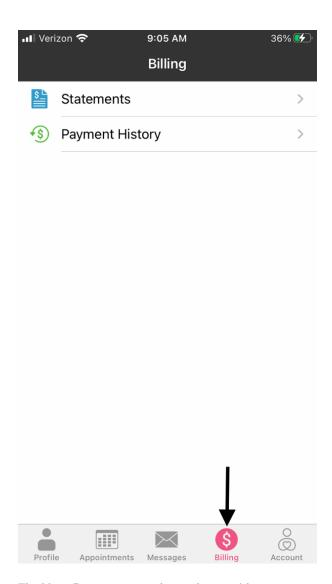
The main profile page gives quick access to health data entered by your provider and includes:

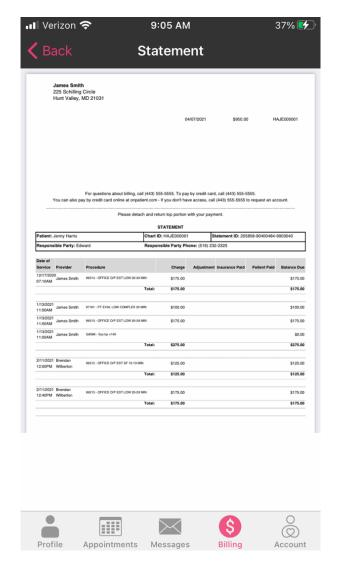
- Medications
- Medical Conditions
- Allergies
- Lab Results
- Immunizations

You can easily access this data by selecting the relevant section.

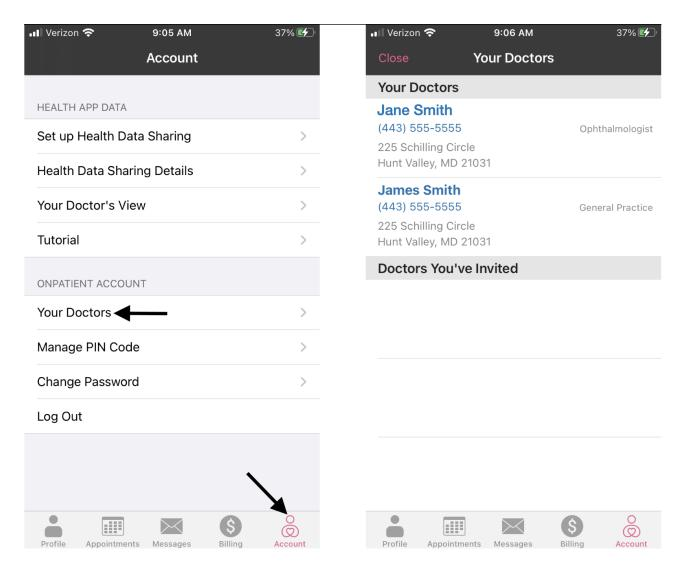


You can view statements and payment history under **Billing**. For any questions regarding statements or payments, please contact your provider.

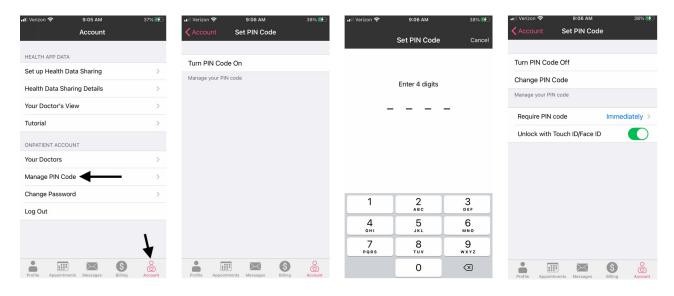




The **Your Doctors** menu shows the providers you are connected to through OnPatient.



• Tap Manage Pin Code to set up a PIN code to log in to the OnPatient app. Once the pin code is set up you can enable Touch ID/Face ID if available on your device.



Selecting Change Password allows the patient to create a new password for their account.

