## Sending a Favorite Prescription on the iPhone EHR App

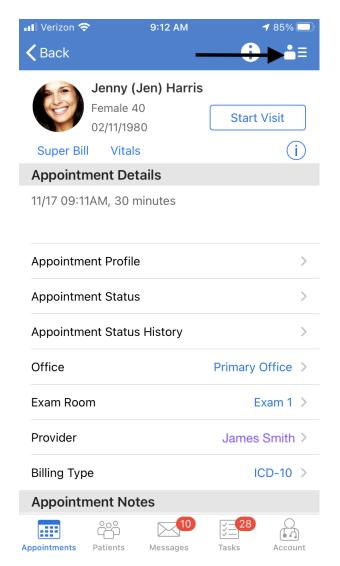
07/24/2024 9:10 pm EDT

You can easily access your favorite medications on the iPhone EHR App when sending a prescription from the **Send eRx** option in the menu.

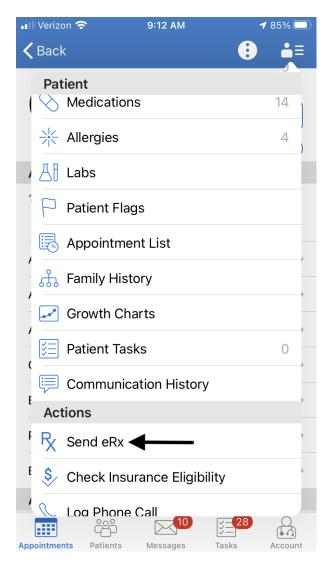
1. Select the patient you need to send the prescription for and tap the menu (



) icon.

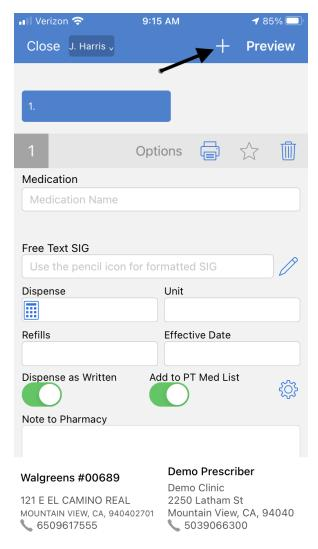


2. Select Send eRx.

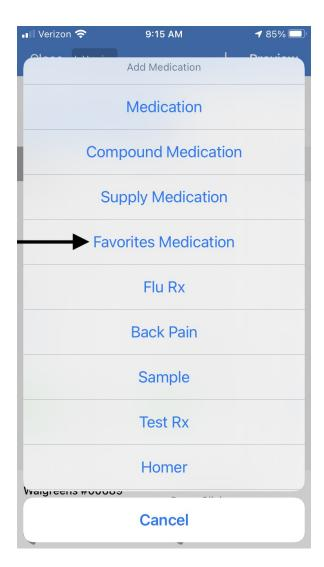


3. Once in the send eRx screen select the (

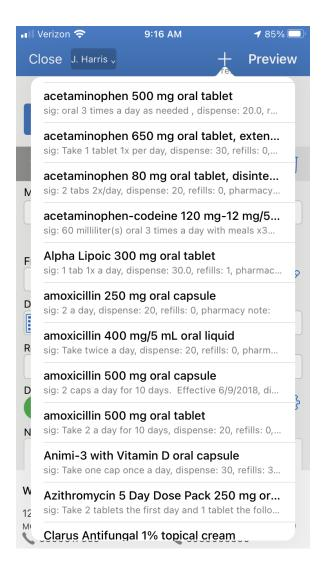




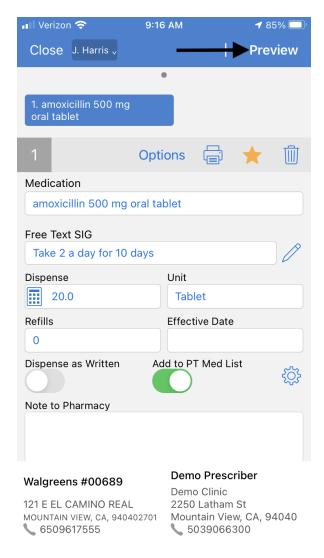
4. Select **Favorite Medications**.



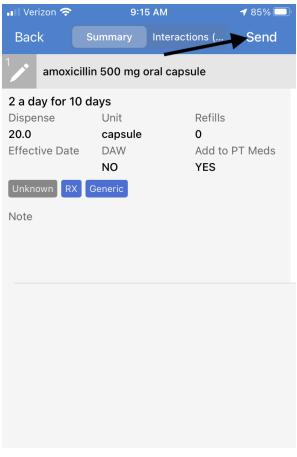
5. Select the medication from your favorites list.



6. Tap **Preview** once the prescription entry is complete.



7. Select **Send** to send the prescription.



## Walgreens #00689

121 E EL CAMINO REAL
MOUNTAIN VIEW, CA, 940402701
6509617555

## Demo Prescriber

Demo Clinic 2250 Latham St Mountain View, CA, 94040 5039066300