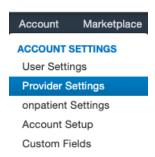
Reducing the Header and Footer Size on a Clinical Note

07/24/2024 7:50 pm EDT

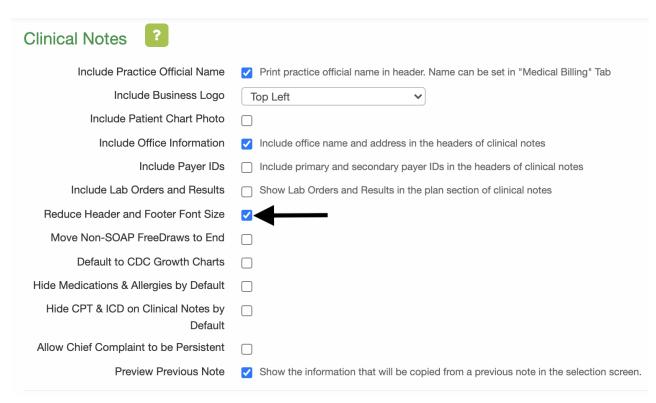
You can reduce the size of the header and footer of your clinical notes through the settings in your DrChrono account. This can be helpful if your header or footer will not fully render in your note.

Note: In cases where the provider name is long and it does not appear on the page, reducing the header and footer will help resolve this issue.

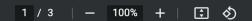
1. Go to Account > Provider Settings.



2. Click on the **General** tab and scroll down to the **Clinical Notes** section. Check the **Reduce Header and Footer Font Size** box. Scroll down and select **Update Entire Profile**.



Without Reduce Header and Footer Font Size



Dr. Nick's Walk-In Clinic

Patient: Jenny (Jen) Harris DOB: 02/11/1980 Sex: F

Provider: James SmithVisit: 05/18/2021 4:20PMChart: HAJE000001Office: Primary OfficeAddress: 225 Schilling Circle, Hunt Valley, MD, 21031

With Reduce Header and Footer Font Size

1 / 3 | - 100% + | 🕏 🔇

Dr. Nick's Walk-In Clinic
Patient: Jenny (Jen) Harris
Provider: Jemes Smith

DOB: 02/11/1980 Sex: F
Visit: 05/18/2021 4:20PM Chart: HAJE000001
Address: 225 Schilling Circle, Hunt Valley, MD, 21031

Provider: James Smith **Office:** Primary Office